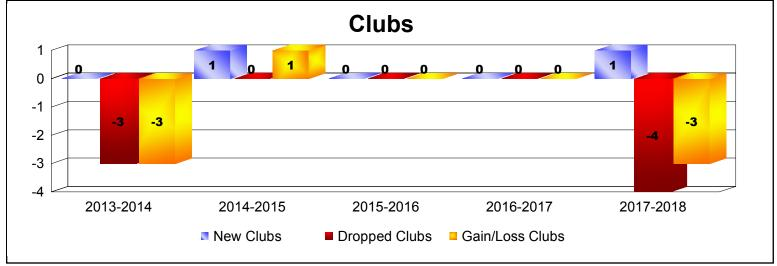
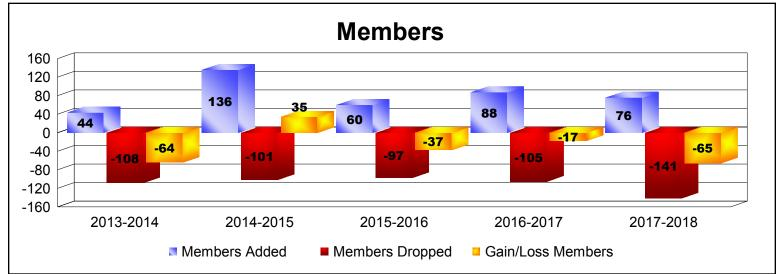
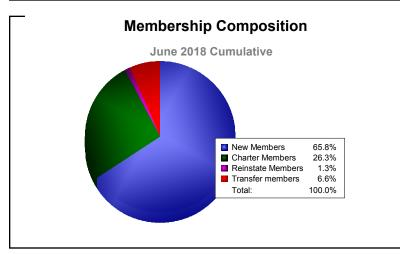
District T 2

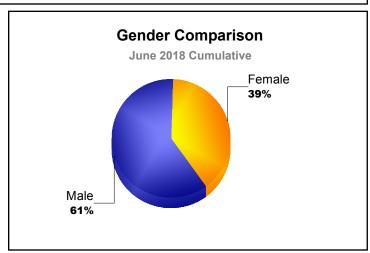
As of June 2018 Cumulative

Year	New Clubs	Dropped Clubs	Gain/ Loss Clubs	New Members	Charter Members	Reinstate Members	Transfer Members	Total Member Added	Total Members Dropped	Gain/ Loss Members
2013-2014	0	-3	-3	38	0	2	4	44	-108	-64
2014-2015	1	0	1	96	23	15	2	136	-101	35
2015-2016	0	0	0	46	0	9	5	60	-97	-37
2016-2017	0	0	0	75	0	4	9	88	-105	-17
2017-2018	1	-4	-3	50	20	1	5	76	-141	-65
Average	0	-1	-1	61	9	6	5	81	-110	-30









MBR0065 Page 1 of 1 8/27/2018 9:27:53AM